



Tuesday 12 May 2015 – Afternoon

GCSE TWENTY FIRST CENTURY SCIENCE BIOLOGY A/SCIENCE A

A161/02 Modules B1 B2 B3 (Higher Tier)

Candidates answer on the Question Paper. A calculator may be used for this paper.

OCR supplied materials:

None

Other materials required:

- Pencil
- Ruler (cm/mm)

Duration: 1 hour




Candidate forename					Candidate surname			
Centre numb	per				Candidate nu	umber		

INSTRUCTIONS TO CANDIDATES

- Write your name, centre number and candidate number in the boxes above. Please write clearly and in capital letters.
- Use black ink. HB pencil may be used for graphs and diagrams only.
- Answer all the questions.
- Read each question carefully. Make sure you know what you have to do before starting your answer.
- Write your answer to each question in the space provided. Additional paper may be used if necessary but you must clearly show your candidate number, centre number and question number(s).
- Do **not** write in the bar codes.

INFORMATION FOR CANDIDATES

- The quality of written communication is assessed in questions marked with a pencil ().
- The number of marks is given in brackets [] at the end of each question or part question.
- The total number of marks for this paper is 60.
- This document consists of **16** pages. Any blank pages are indicated.



Answer all the questions.

			Allawei	an the questions.							
1	Har	rold h	nas cystic fibrosis.								
	Hilo	da is	a carrier for the disease.								
	(a)	(i)	Write down Harold and Hilda's ge	enotypes.							
	Use F to represent the dominant allele and f to represent the recessive allele. Harold's genotype: Hilda's genotype:										
			Harold's genotype:	Hilda's genotype:	[1]						
		(ii)	Which row in the table correctly d	lescribes Harold and Hilda's ger	notypes?						
			Put a tick (✓) in the box at the en	d of the correct row.							
			Harold	Hilda							
			heterozygous	homozygous dominant							
			heterozygous	homozygous recessive							
			homozygous dominant	heterozygous							
			homozygous dominant	homozygous recessive							
			homozygous recessive	homozygous dominant							
			homozygous recessive	heterozygous							
					[1]						
	(b)	Hilo	la is pregnant.								
		Har	rold is the father of the unborn bab	y.							
		Har	old thinks that, because he has cy	stic fibrosis, the baby will definit	ely have cystic fibrosis.						
		Exp	plain why Harold is not correct.								

......[2]

		[3]
	3	
	2	
	1	
	Describe three of these concerns.	
	Many people have concerns about the genetic testing of fetuses.	
(c)	Harold and Hilda are offered the chance to have a genetic test on their fetus before it is b	orn.

[Total: 7]

2	Cathy	ic	pregnan	t with	trinlate
_	Calliy	15	Dieunan	l willi	แบบเฮเจ.

All three babies have the same father.

When the babies are born, two of the babies, **A** and **B**, are genetically identical to each other.

The third baby, **C**, is genetically different.

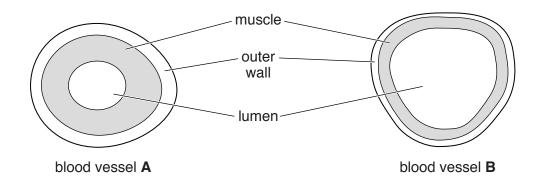
Explain why babies $\bf A$ and $\bf B$ are genetically identical and why baby $\bf C$ is not genetically identical to babies $\bf A$ and $\bf B$.

he quality of written communication will be assessed in your answer.
 [6]

[Total: 6]

3 Blood vessels are tubes that carry blood.

The diagram shows cross-sections through blood vessels **A** and **B**.



not to scale

(a)	(i)	The diameter of	of the lumen	of blood vesse	el A is	1 cm in real-life.
-----	-----	-----------------	--------------	----------------	----------------	--------------------

Calculate the cross-sectional area of the lumen of blood vessel A.

Use the formula, area = πr^2 (where π is 3.14).

Show your working. Give your answer to two decimal places.

	cross-sectional area of $A = \dots cm^2$ [2]
(ii)	The cross-sectional area of the lumen of blood vessel B is approximately 1.40 cm ²
	Explain the reason for the difference between the cross-sectional area of the lumens of the two blood vessels.
	[2]

© OCR 2015 Turn over

His brother, Samson, is 64 years old. He has never had a heart attack.

Explain what causes a heart attack and suggest reasons why Leo has had a heart attack but his much older brother has not.

Ø	7	The quality of written communication will be assessed in your answer.	
			[6]
(c)	(i)	A doctor can prescribe drugs to treat heart disease.	
		It is now possible to genetically test people before prescribing drugs.	
		What are the benefits of this type of genetic testing?	
		Put ticks (✓) in the boxes next to the three correct answers.	
		Each drug works in the same way in every person.	
		Less money is wasted prescribing drugs that don't work.	
		Doctors don't have to learn about so many drugs.	
		People won't have to visit the doctor any more.	
		The drugs will always cure the patient from the disease.	
		It may reduce the number of people who suffer dangerous side effects.	
		The doctor can adjust the dose of the drug to suit the patient.	[3]

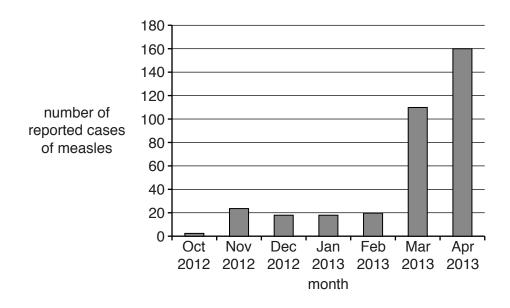
ryone.
ulsory
[2]
l work
[3]
al: 18]

© OCR 2015 Turn over

4 Measles is a very infectious and potentially deadly disease.

It is caused by a virus.

(a) The graph shows the number of measles cases reported in South Wales between October 2012 and April 2013.



(i) Calculate the percentage increase in reported cases of measles in South Wales between February and April 2013.

Show your working.

	% [2]
(ii)	This data is causing concern to doctors.
	Explain why.

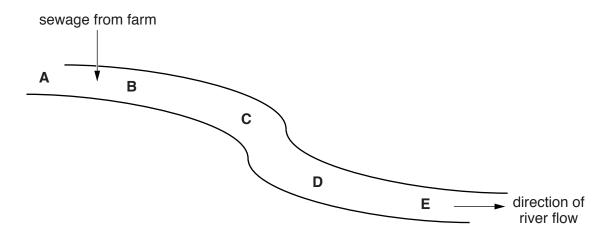
9 (b) The MMR vaccination against measles, mumps and rubella is offered to babies in the UK when they are one year old. In some years, fewer than 60% of parents in South Wales chose to vaccinate their babies. Scientists think this may help to explain the shape of the graph in part (a). Put a tick (✓) in the boxes next to the **two** statements which, when put together, could explain the shape of the graph for people in South Wales. There is more chance of coming into contact with an infected person. Measles is a potentially deadly disease. More people will have the antibodies for measles. A very high uptake of the MMR vaccine could eradicate measles forever. There are more people with the measles virus. Measles can be treated by antibiotics. [2] (c) Hilary does not want to have her baby vaccinated against measles. Hilary My friend told me that the risks of the MMR vaccination are too high. Hilary's friend has a high perception of risk associated with the MMR vaccine.

					 	 	 	 	[2]
than j	ust listen	to her f	friend.	,	consider				

© OCR 2015 Turn over

[Total: 9]

5 Sewage (animal waste) from a farm is released directly into a river.



Five samples of water are tested at each site, A, B, C, D and E.

The number of mayfly nymphs found in each sample is recorded in a table.

Mayfly nymphs are young stages of mayflies.

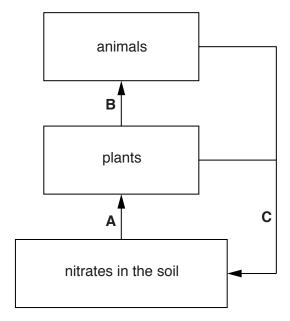
	Number of mayfly nymphs found in each sample				
Sample	Site A	Site B	Site C	Site D	Site E
1	12	0	0	6	9
2	11	0	2	5	11
3	13	0	1	5	10
4	11	1	1	6	11
5	12	0	0	5	2
mean (rounded to nearest whole number)	12	0	1	5	

(a)	Joe calculates the mean number of mayfly nymphs found at site E as 9.	
	Fred calculates the mean for the same site as 10.	
	Explain why both answers could be considered to be correct.	
		-
		-
	[2	.]
(b)	Suggest two conclusions that Joe could make from the data in the table.	
	1	
		-
	2	-
	[2	

(c) Sewage contains chemicals that can be broken down into nitrates.

Nitrates are found in the soil.

The diagram shows part of the nitrogen cycle.



Use the diagram to explain what is happening at arrows A, B and C.

The quality of written communication will be assessed in your answer.	
[6	
 [V	"

[Total: 10]

6	In 2011, a huge earth	nguake in Japan	caused a radiation	leak from a nucle	ar power station.

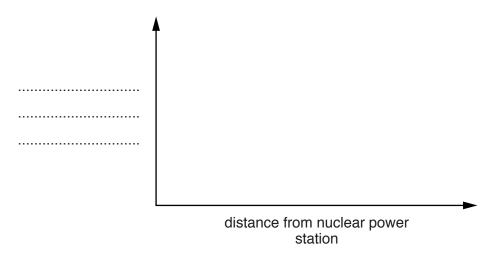
Two months later, butterflies were collected from different areas near the power station.

Some of the butterflies had much smaller wings than normal butterflies, and irregular shaped eyes.

Some scientists believe that the radiation caused a random change in the genes of butterflies.

(a) Butterflies collected closer to the power station had more genetic changes than those collected further away.

Scientists start to draw a graph to show their results.



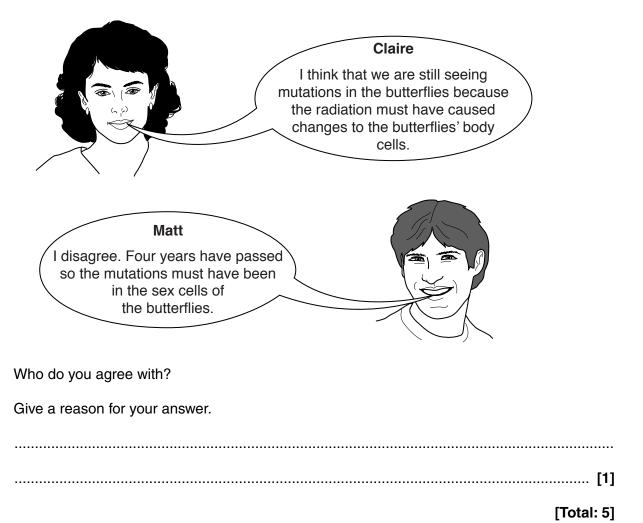
(i) On the graph:

- complete the axis label
- draw a line to show the relationship between the distance from the nuclear power station and the number of genetic changes.
 [2]
- (ii) The graph does not prove that the radiation leak from the nuclear power station caused the mutations in the butterflies.

Suggest what evidence scientists would need to be more certain of the cause.					
[21				
	_				

© OCR 2015 Turn over

(b) Claire and Matt are discussing the possible mutations in the butterflies four years after the radiation leak.



(a)	What is meant by sustainability?					
(b)	What factors need to be considered when making shopping bags in a sustainable way?	. [-				
	Put ticks (✓) in the boxes next to the three best answers.					
	The size and shape of the bag.					
	The cost of making the bag.					
	The materials used to make the bag.					
	The colour of the bag.					
	The energy used to make the bag.					
	The pollution created when the bag is made.	[2				
(c)	Biodegradable bags are more sustainable than standard plastic bags.					
	It is still better to reduce the use of biodegradable bags.					
	Which statement best explains why?					
	Put a tick (✓) in the box next to the best answer.					
	Biodegradable bags need energy to be transported to the shops.					
	Biodegradable bags don't look as good as standard plastic bags.					
	Biodegradable bags need oxygen to break down.					
	Biodegradable bags are not expensive to make.	F,4				
		[1				

END OF QUESTION PAPER

7

PLEASE DO NOT WRITE ON THIS PAGE



Copyright Information

OCR is committed to seeking permission to reproduce all third-party content that it uses in its assessment materials. OCR has attempted to identify and contact all copyright holders whose work is used in this paper. To avoid the issue of disclosure of answer-related information to candidates, all copyright acknowledgements are reproduced in the OCR Copyright Acknowledgements Booklet. This is produced for each series of examinations and is freely available to download from our public website (www.ocr.org.uk) after the live examination series.

If OCR has unwittingly failed to correctly acknowledge or clear any third-party content in this assessment material, OCR will be happy to correct its mistake at the earliest possible opportunity.

 $For queries \ or further information \ please \ contact \ the \ Copyright \ Team, \ First \ Floor, 9 \ Hills \ Road, \ Cambridge \ CB2 \ 1GE.$

OCR is part of the Cambridge Assessment Group; Cambridge Assessment is the brand name of University of Cambridge Local Examinations Syndicate (UCLES), which is itself a department of the University of Cambridge.

© OCR 2015